# LITERACY AND BASIC SKILLS (LBS) REPORT FISCAL YEAR 2015-2016 - AS OF MARCH 2016

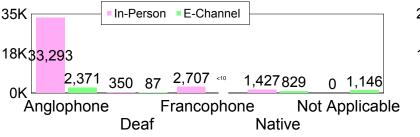
STREAM: ANGLOPHONE, DEAF, FRANCOPHONE, NATIVE, NOT APPLICABLE SECTOR: COMMUNITY AGENCY, COMMUNITY COLLEGE, SCHOOL BOARD ONTARIO

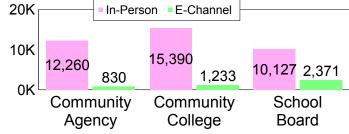
### **ACTIVITY SUMMARY**

	Total	New	Carry-Over
In-Person Learners	37,777	23,008	14,769
E-Channel Learners	4,434	4,422	12
Total	42,211	27,430	14,781

#### **ACTIVITY BY STREAM**

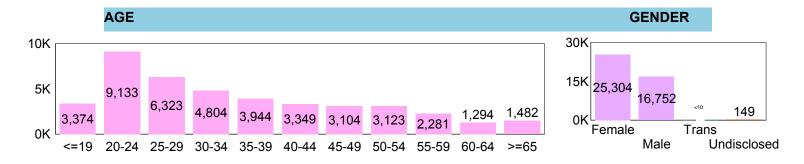
## **ACTIVITY BY SECTOR**

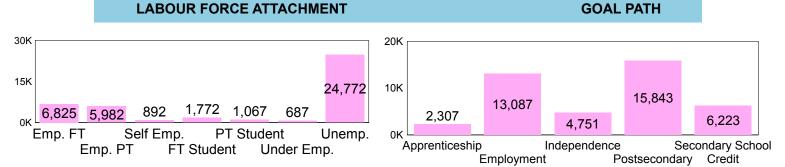




## **CLIENT SELF-IDENTIFIED STATUS**

Deaf or Deaf/Blind	585	Newcomer	3,106
Francophone	3,199	Visible Minority	3,969
Native	4 228	Persons with Disabilities	6,909

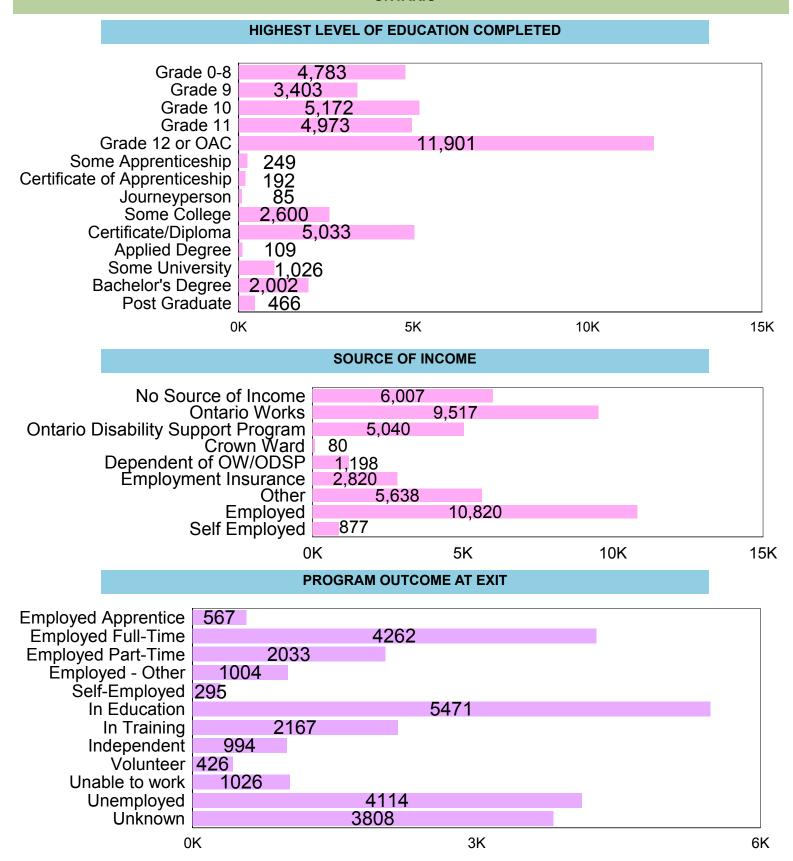




Page 1 of 3

# LITERACY AND BASIC SKILLS (LBS) REPORT FISCAL YEAR 2015-2016 - AS OF MARCH 2016

STREAM: ANGLOPHONE, DEAF, FRANCOPHONE, NATIVE, NOT APPLICABLE SECTOR: COMMUNITY AGENCY, COMMUNITY COLLEGE, SCHOOL BOARD ONTARIO



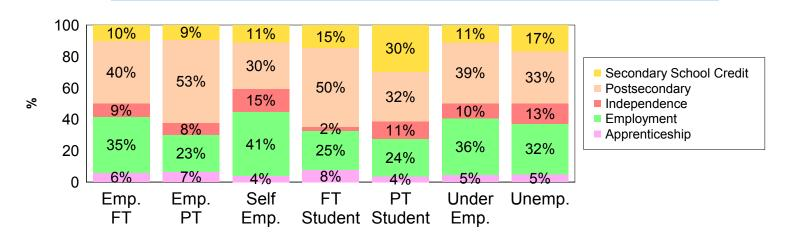
Page 2 of 3

# LITERACY AND BASIC SKILLS (LBS) REPORT FISCAL YEAR 2015-2016 - AS OF MARCH 2016

# STREAM: ANGLOPHONE, DEAF, FRANCOPHONE, NATIVE, NOT APPLICABLE

SECTOR: COMMUNITY AGENCY, COMMUNITY COLLEGE, SCHOOL BOARD ONTARIO

## **GOAL PATH BY LABOUR FORCE ATTACHMENT**



# **TOP 10 REFERRED IN**

# **TOP 5 REFERRED OUT**

Informal Word of Mouth/Media Referral	14,864
Other - structured/formal referral	8,922
EO - Literacy and Basic Skills Service P	4,005
EO - ES Employment Service Provider	3,952
Ontario Works	3,582
EO - EO Service Provider - Other	849
Government Training Provincial - Other	819
EO - Apprenticeship Program - Other	616
Ontario Disability Support Program	458
Independent Learning Centre	392
Others	1,575

# Referred out to Other Programs/Services

High School	1,112
General Education Development	475
Independent Learning Centre	267
Service for Aboriginal People	159
Government Services Municipal	97

## **Referred out to Community Resources**

Educational/Academic Services	460
Health/Counselling Services	181
Financial Planning	86
Custom Basic Plan Item	60
Housing Services	31

## **NOTES:**

- Geographic affiliation is based on learner's service provider address
- Learner self identification statistics available where learner voluntarily self-identified
- Data field categories will appear if there is sufficient data to report (i.e. data field category will not appear if it is 0)
- Data is suppressed where there is less than 10 counts indicated by "<10" notation